T24UR905DP UNDER-COUNTER DOUBLE DRAWER REFRIGERATOR

Thermador.**







Also Available:

T24UR925DS – With Professional Series Handle T24UR915DS – With Masterpiece® Series Handle

FEATURES & BENEFITS

CUSTOM PANEL-READY

- Customizable cooling modes—Refrigerator, Pantry and Bar
- SoftClose® drawers for ultra-smooth closing
- Customizable drawer dividers and shelving
- Quick Chill
- LED Lighting
- Drawer mats keep items from sliding and remove for easy cleaning
- Touch electronic controls for temperature management $% \left(\mathbf{r}_{i}^{\mathbf{r}_{i}}\right) =\mathbf{r}_{i}^{\mathbf{r}_{i}}$

GENERAL PROPERTIES	
Custom Panel-Ready	Yes
SoftClose® Drawers	Yes
Lighting	LED Lighting
Customizable Aluminum Dividers / Shelving	Yes
Removable Drawer Mats	Yes
Full Extension Drawers	Yes
Drawer Open Alarm	Yes
Quick Chill	Yes
Touch Electronic Controls	Yes
STAR-K Certified Sabbath Mode	Yes
CAPACITY	
Total Capacity (cu. ft.)	4.4 cu. ft.
TEMPERATURE RANGES	
Refrigerator	33°F (0.5°C) to 64°F (14.5°C)
Pre-Set Cooling Modes	Refrigerator 37°F (3°C) Pantry 44°F (6.6°C) Bar 34°F (1°C)
Quick Chill	Refrigerator 33°F (0.5°C) for approximately 24 hours
TECHNICAL DETAILS	
Watts (W)	150 W
Current (A)	15 Amp
Volts (V)	115 V
Frequency (Hz)	60 Hz
Power Cord Length (in.)	60"
Plug Type	120V 3-Wire
DIMENSIONS & WEIGHT	
Appliance Dimensions (H x W x D) (in.)	34 <u>1</u> /8"* x 23 7 /8" x
	23 5/8"
Required Cutout Size (H x W x D) (in.)	23 5/8" 34 1/2"-35 1/8" x 24" x 24"
Required Cutout Size (H x W x D) (in.) Net / Gross Weight (lbs.)	34 1/2 "-35 1/8 " x 24"
	34 1/2 "-35 1/8 " × 24" × 24"
Net / Gross Weight (lbs.)	34 1/2 "-35 1/8 " × 24" × 24"

WARRANTY

Limited, Entire Appliance, Parts and Labor on any Part of the Refrigerator that Fails Because of a Manufacturing Defect

2 Year

Limited Warranty for Sealed Refrigeration System*; Parts and Labor

3rd to 6th Year

Limited Warranty for Sealed Refrigeration System*; Parts Only

7th to 12th Year

Page 1 of 5

^{*}Height adjustable + 1/2" (13 mm) with legs fully extended

^{**}Sealed refrigeration system includes compressor, evaporator, condenser, dryer / strainer and connection tubing

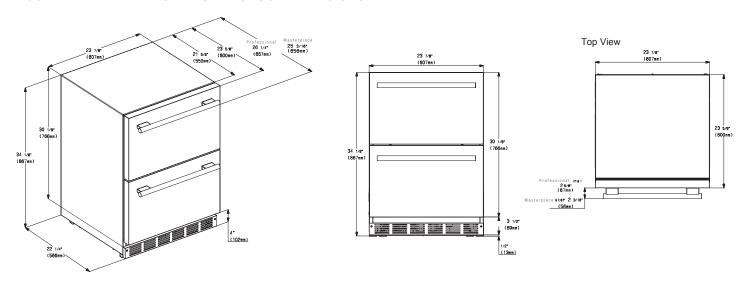
T24UR905DP

UNDER-COUNTER DOUBLE DRAWER REFRIGERATOR

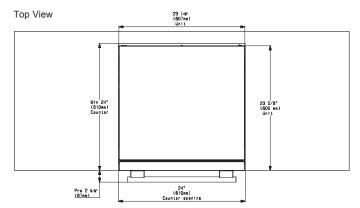
CUSTOM PANEL-READY



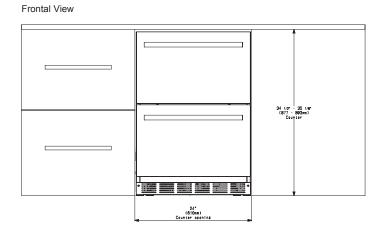
DOUBLE DRAWER REFRIGERATOR PRODUCT DIMENSIONS



DOUBLE DRAWER REFRIGERATOR CUTOUT DIMENSIONS

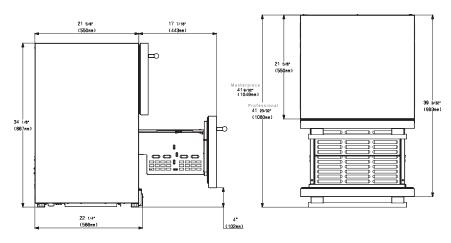


Thermador Double Drawer under counter top dimension. (Unit door flush with cutout)



Measurements in inches (mm)

DOUBLE DRAWER REFRIGERATOR CLEARANCE DIMENSIONS

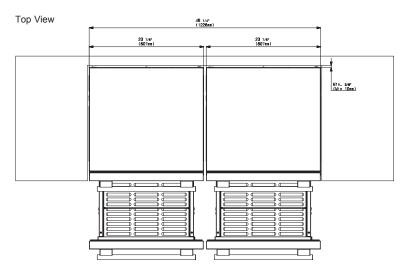


Page 2 of 5 11 / 21

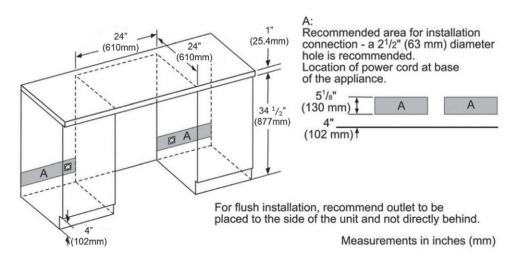
T24UR905DP UNDER-COUNTER DOUBLE DRAWER REFRIGERATOR CUSTOM PANEL-READY



DOUBLE DRAWER REFRIGERATOR SIDE-BY-SIDE INSTALLATION



DOUBLE DRAWER REFRIGERATOR CUTOUT DIMENSIONS & ELECTRICAL LOCATION



ACCESSORIES (OPTIONAL)

HANDLES

NOTE: Choose one handle for each glass door model, choose 2 handles for each double drawer model.



PR20HNDL25

Professional Series Handle (21 1/16" wide)



MS20HNDL25

Masterpiece® Series Handle (20 3/4" wide)

Page 3 of 5

T24UR905DP UNDER-COUNTER DOUBLE DRAWER REFRIGERATOR CUSTOM PANEL-READY



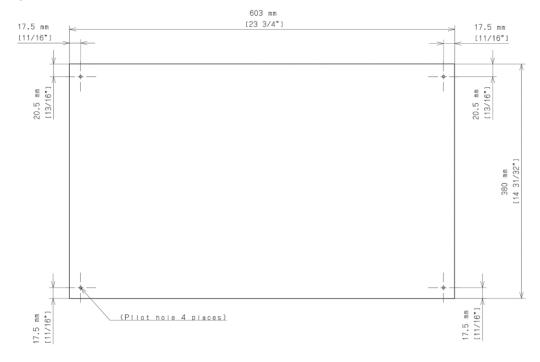
DOUBLE DRAWER REFRIGERATOR CUSTOM PANEL DIMENSIONS - TOP DRAWER PANEL

IMPORTANT:

- The thickness of both the overlay panels must be $3\!4^{\prime\prime}$ (19mm).
- Overlay panel must not weigh more than 10lbs (4.54kg) each.
- Overlay panels weighing more than recommended may cause damage to your appliance.
- It is recommended to have the help of a second person to install the panel.
- Use the recommended tools in the installation manual to facilitate the installation of the panel. Failure to use the recommended tools or the help of a second person may result in damage to panel and/or the appliance.
- To install the panel, use only the screws included in the "Installation Kit".

Create the custom overlay panel using the dimensions shown.

Top Drawer Panel



Page 4 of 5 11 / 21

T24UR905DP UNDER-COUNTER DOUBLE DRAWER REFRIGERATOR CUSTOM PANEL-READY



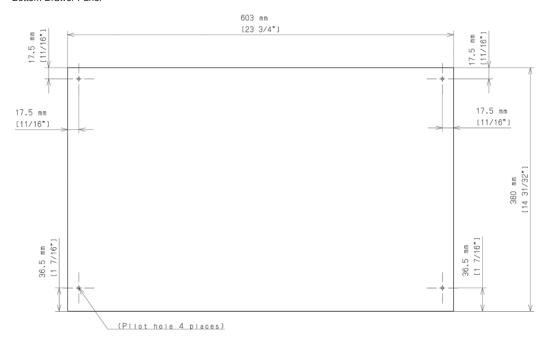
DOUBLE DRAWER REFRIGERATOR CUSTOM PANEL DIMENSIONS - BOTTOM DRAWER PANEL

IMPORTANT:

- The thickness of both the overlay panels must be $\ensuremath{^{3}\!\!\!/}{}''$ (19mm).
- Overlay panel must not weigh more than 10lbs (4.54kg) each.
- Overlay panels weighing more than recommended may cause damage to your appliance.
- It is recommended to have the help of a second person to install the panel
- Use the recommended tools in the installation manual to facilitate the installation of the panel. Failure to use the recommended tools or the help of a second person may result in damage to panel and/or the appliance.
- To install the panel, use only the screws included in the "Installation Kit".

Create the custom overlay panel using the dimensions shown.

Bottom Drawer Panel



These warranties give you specific legal rights and you may have other rights that vary from state to state. Limited warranty from date of purchase. For complete warranty details, refer to your Use & Care manual, or ask your dealer.

Specifications are for planning purposes only. Refer to installation instructions and consult your countertop supplier prior to making counter opening. Consult with a heating and ventilation engineer for your specific ventilation requirements. For the most detailed information, refer to installation instructions accompanying product or write to Thermador indicating the model number. Specifications are correct at time of printing. Thermador reserves the right to change product specifications or design without notice. Some models are certified for use in Canada. Thermador is not responsible for products that are transported from the U.S. for use in Canada.

 $1\,800\,735\,4328 \mid USA\,THERMADOR.COM\mid CANADA\,THERMADOR.CA\mid @2021\,BSH\,HOME\,APPLIANCES\,CORPORATION.\,ALL\,RIGHTS\,RESERVED.\,AUGUSTA STANDARD CONTROL OF COMMON CONTROL OF COMMON CONTROL OF CONTROL OF COMMON CONTROL OF COMMON CONTROL OF C$

Page 5 of 5